AQUABRASS

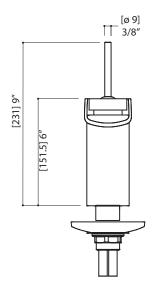
loveme 32015

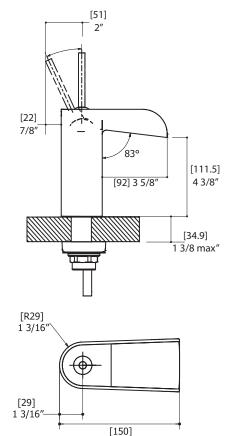
medium single-hole lavatory faucet



SPECS AT LARGE

Overall spout projection: 5 7/8" CC spout projection: 4 11/16" Total faucet height: 9" Flow rate: 2.2 gpm Mounting hole: 1 3/8" Counter depth: 1 3/8"





5 7/8″

Products and specifications shown are subject to change without notice. Please contact our technical support at tech@aquabrass.com for any further queries, replacement parts requests etc.

FEATURES

Solid brass construction Single volume and temperature joystick control Cascading water flow Press pop-up drain with overflow # ABDR00699 Ceramic cartridge # ABCA03240 3/8" connection 16" stainless steel braided supply hose

FINISHES

Standard

Polished chrome (pc) Brushed nickel (bn) **Custom** 15 Custom finishes available (ask your local Aquabrass authorized dealer for details)

WARRANTY

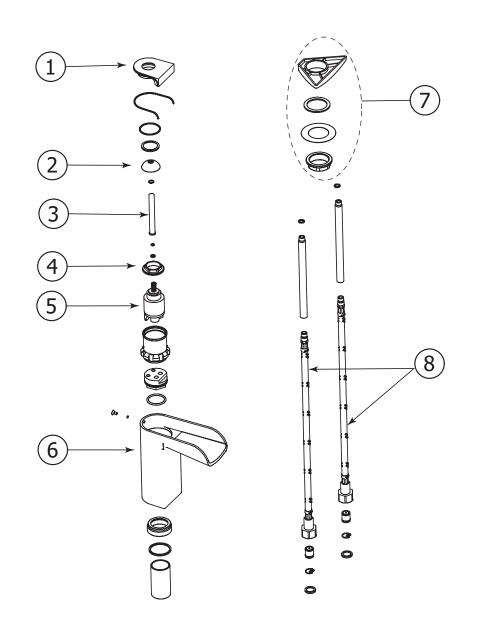
Residential: Limited lifetime warranty to original purchaser Commercial: Two years warranty (Complete warranty available at www.aquabrass.com/warranty)

AQUABRASS

loveme 32015

medium single-hole lavatory faucet

EXPLOSION PARTS



Products and specifications shown are subject to change without notice. Please contact our technical support at tech@aquabrass.com for any further queries, replacement parts requests etc.